

**Remote Monitoring for Business** 



# ALTA INDUSTRIAL WIRELESS THREE-PHASE CURRENT METER

#### **GENERAL DESCRIPTION**

The ALTA Industrial Wireless Three Phase Current Meter measures the RMS current of an alternating current (AC) system using 3 current transducers (CTs) that wrap around the wires of a three phase power system.

- Measures amp hours, max RMS current, min RMS current, average RMS current, and duty cycle for each phase and combined amp hours from all three phases
- 3x current transducers
- Capable of generating watt hour or kilowatt hour readings using iMonnit
- Data logging for accumulated amp hour readings
- Can notify based on amperage/power levels
- Simple and safe installation of amperage/power measurement hardware, no rewiring required

#### **PRINCIPLE OF OPERATION**

To measure current, clip the CT around a single wire of a powered system (clipping around a hot and neutral wire at the same time will result in 0 amp current readings). After the sensor powers on and connects to the gateway it will begin taking measurements based on the averaging interval (5 seconds default). It will report data to iMonnit every heartbeat or within one averaging interval if a threshold is crossed. The sensor reports average current, max RMS current, min RMS current, and duty cycle for each phase and amp hours for all three phases combined. These readings are based on all measurements taken between heartbeats. iMonnit can also generate watt hour or kilowatt hour readings if a default RMS voltage is set in iMonnit.


#### Applications:

- Heavy Machinery
- Breaker Panels
- Conveyor System Motors
- Factory / Manufacturing Management

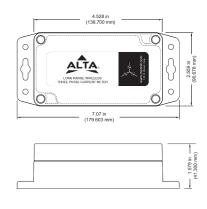
### FEATURES OF MONNIT ALTA SENSORS

- Wireless range of 1,200+ feet through 12+ walls \*
- Frequency-Hopping Spread Spectrum (FHSS)
- · Improved interference immunity
- Improved power management for longer battery life \*\* (12+ years on AA batteries)
- Encrypt-RF<sup>®</sup> Security (Diffie-Hellman Key Exchange + AES-128 CBC for sensor data messages)
- Onboard data memory stores up to 3200 readings per sensor:
  - 10-minute heartbeats = 22 days
  - 2-hour heartbeats = 250 days
- · Over-the-air updates (future proof)
- Free iMonnit basic online wireless sensor monitoring and notification system to configure sensors, view data and set alerts via SMS text and email
  - \*Actual range may vary depending on environment.
- \*\*Battery life is determined by sensor reporting frequency and other variables. Other power options are also available.

#### WIRELESS RANGE COMPARISON



## THREE PHASE CURRENT METER ENCLOSURE DIMENSIONS





## **EXAMPLE INTERFACING**

Current monitoring

Current usage

Amperage monitoring

· Amp hour meter

# INDUSTRIAL GRADE SENSORS | TYPE 1, 2, 4, 4X, 12 AND 13 NEMA RATED ENCLOSURE

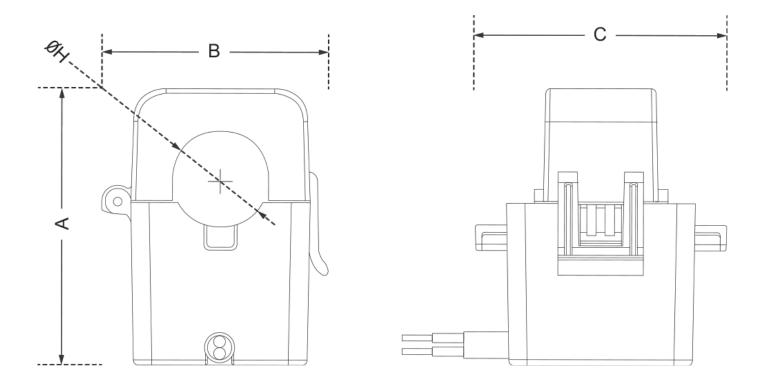
Monnit's Industrial sensors are enclosed in reliable, weatherproof NEMA-rated enclosures. Our NEMA-rated enclosures are constructed for both indoor or outdoor use and protect the sensor circuitry against the ingress of solid foreign objects like dust as well as the damaging effects of water (rain, sleet, snow, splashing water, and hose-directed water).

- Safe from falling dirt
- Protects against wind-blown dust
- Protects against rain, sleet, snow, splashing water, and hose-directed water
- Increased level of corrosion resistance
- · Will remain undamaged by ice formation on the enclosure

ALTA Industrial Wireless Three Phase Current Meter   Technical Specifications						
Supply Voltage		2.0–3.8 VDC (3.0–3.8 VDC using power supply) *				
Current Consumption		0.2 μA (sleep mode), 0.7 μA (RTC sleep), 570 μA (MCU idle), 2.5 mA (MCU active), 5.5 mA (radio RX mode), 22.0 mA (radio TX mode)				
Operating Temperature Range (board circuitry and battery)		-40°C to +85°C (-40°F to +185°F) **				
Included Battery	Max temperature range	-40°C to +85°C (-40°F to +185°F)				
	Capacity	1500 mAh				
Integrated Memory		Up to 3200 sensor messages (Non-Volatile)				
Wireless Range		1,200+ ft non-line-of-sight				
Security		Encrypt-RF <sup>®</sup> (256-bit key exchange and AES-128 CTR)				
Weight		20 Amp Sensor: 13.20 oz. (374 g) 150 Amp Sensor: 28.90 oz. (819 g) 500 Amp Sensor: 51.60 oz. (1462 g)				
Enclosure Rating		NEMA 1, 2, 4, 4x, 12 and 13 rated, sealed and weather proc				
UL Rating		UL Listed to UL508-4x specifications (File E194432)				
Certifications	FC CE Industry Canada	900 MHz product; FCC ID: ZTL-G2SC1 and IC: 9794A-G2SC1. 868 and 433 MHz product tested and found to comply with: EN 300 220-2 V3.1.1 (2017-02), EN 300 220-2 V3.1.1 (2017-02) and EN 60950				

\* Hardware cannot withstand negative voltage. Please take care when connecting a power device.

\*\* At temperatures above 100°C, it is possible for the board circuitry to lose programmed memory.



Dimensions	А	В	С	ØН		
20 Amp CT	1.594"	1.059"	1.413"	0.393"		
	(40.5 mm)	(26.9 mm)	(35.9 mm)	(10 mm)		
150 Amp CT	2.952"	2.169"	1.779"	0.944"		
	(75 mm)	(55.1 mm)	(45.2 mm)	(24 mm)		
500 Amp CT	3.606"	2.685"	2.043"	1.417"		
	(91.6 mm)	(68.2 mm)	(51.9 mm)	(36 mm)		
Table 1						

0-20 AMP CT SPECIFICATIONS				
Absolute max CT current	50 Amps RMS (A rms)			
Maximum accurate CT current	20 A rms			
Frequency range	50–100 Hz			
Accuracy	+/- 2% @ 2 to 20 A rms, +/07 A rms @ < 2 A rms			
Measurement resolution	~.01 A rms			
Response Time (90% Actual)	~3 Seconds			
Typical Deadband	~.07 A rms*			
Current transducer dimensions	See table 1			
Weight	2.10 oz (60 g) (CT only)			
Lead Length	3 feet (91.4 cm)			

0-150 AMP CT SPECIFICATIONS	
Absolute max CT current	200 Amps RMS (A rms)
Maximum accurate CT current	150 A rms
Frequency range	50–100 Hz
Accuracy	+/- 2% @ 2 to 150 A rms, +/- 0.4 A rms @ < 15 A rms
Measurement resolution	~0.1 A rms
Response Time (90% Actual)	~3 Seconds
Typical Deadband	~0.15 A rms*
Current transducer dimensions	See table 1
Weight	7.27 oz (206 g) (CT only)
Lead Length	3 feet (91.4 cm)

0-500 AMP CT SPECIFICATIONS		
Absolute max CT current	600 Amps RMS (A rms)	
Maximum accurate CT current	500 A rms	
Frequency range	50–100 Hz	
Accuracy	+/- (2% + 1.4 A rms)	
Measurement resolution	~0.3A rms	
Response Time (90% Actual)	~3 Seconds	
Typical Deadband	~0.64 A rms *	
Current transducer dimensions	See table 1	
Weight	14.55 oz (412 g) (CT only)	
Lead Length	3 feet (91.4 cm)	

\* Because of a diode inherent to the hardware, the sensor is incapable of reading between 0 and the deadband amperage for the specific CT. This diode also creates an offset, to account for this offset and deadband, the sensor adds an offset amperage to all readings above 0 A rms. So the sensor will go from 0 to ~deadband amperage on the lowest end of the sensor measurement range.



3400 South West Temple • Salt Lake City, UT 84115 • 801-561-5555 www.monnit.com